

FAT-N



BladeUPS

BladeUPS Standalone or pre-assembled configurations

BladeUPS





An Eaton Green Product

Introducing the BladeUPS uninterruptible power system

Designed specifically for high-density computing environments, the Eaton[®] BladeUPS[®] delivers 8 or 12 kW of efficient, reliable power in only 6U of standard rack space, including batteries. Expand capacity by combining 12 kW modules in a building block fashion to deliver 60 kW (N+1) from a single rack enclosure. This powerful configuration delivers higher power density than competitive, modular solutions, while dissipating only one-third of the heat.

The standard internal batteries provide needed ridethrough power until an auxiliary power source takes over or systems are gracefully shut down. Extend runtime up to 55 minutes at full load* (or 120 minutes at half load) with extended battery modules (EBMs).



Eaton BladeUPS

* 8 kW model ONLY available at 208V input.

Features

- Protects mission-critical applications with innovative backup power technology designed specifically for high-density computing environments
- Supports the constant moves, adds and changes of today's dynamic data centers with a modular, scalable, and flexible backup power architecture
- Conserves valuable rack space with 8 or 12 kW of power in only 6U of rack height, including batteries
- Accommodates growth by enabling building-block upgrades from 12 to 60 kW in a single rack enclosure
- Reduces energy costs and cooling needs through best-in-class efficiency performance
- Delivers highest levels of reliability at the rack with patented Powerware Hot Sync paralleling technology and intelligent bypass design, field proven in thousands of large data centers globally
- Simplifies installation and service with true plug-and-power connections and hot-swappable batteries and electronics modules
- Increases battery life through ABM[®] technology, resulting in more uptime and fewer battery replacements

POWER PROTECTION FOR:

- Blade servers
- Small, medium and large data centers
- Network closets
- PBX and VoIP equipment
- Networking applications: IPTV, security
- Storage devices: RAID, SAN
- Database clusters





The BladeUPS is TAA Compliant.

BladeUPS in a rack (60 kW, N+1 redundant)

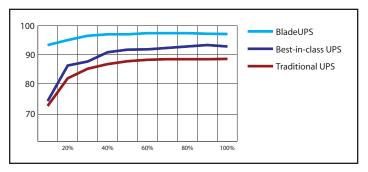
Reduce energy costs with high efficiency

As utility rates continue to climb, energy efficiency becomes a sticking point with data center managers.

The BladeUPS delivers an outstanding, industry-leading 98 percent efficiency in normal operation. Even at <50 percent load, where efficiency is typically much lower, this UPS performs more efficiently than competitors' modular products at full load.

In addition to dramatic cost savings, high system efficiency extends battery runtimes and produces cooler operating conditions within the UPS, extending the life of components and increasing overall reliability and performance.

Even small increases in efficiency can quickly translate into thousands of dollars. The example below compares annual and fiveyear energy costs for the BladeUPS and a competitor's solution. It's easy to see that the BladeUPS pays for itself through energy and cooling savings alone.



Even at very small loads, where you would expect efficiency to be lower, the BladeUPS is still more efficient than other UPS products at full load.

Efficiency comparison and savings

	BladeUPS	Traditional UPS
UPS efficiency rating	>98%	91.5%
Rack power consumption	60 kW	60 kW
Cost per kWh	\$0.10	\$0.10
Cost to operate per hour	\$6.18	\$6.56
Monthly power savings	\$273	
Heat dissipation (BTUs per hour)	6,300	19,000
*Monthly cooling savings	\$246	
Annual savings with the BladeUPS	\$6,238	
Five-year savings with the BladeUPS	\$31,190	

* Cooling savings based on industry calculation of cooling costs per kW of power costs.

Reduce cooling costs with lower heat dissipation

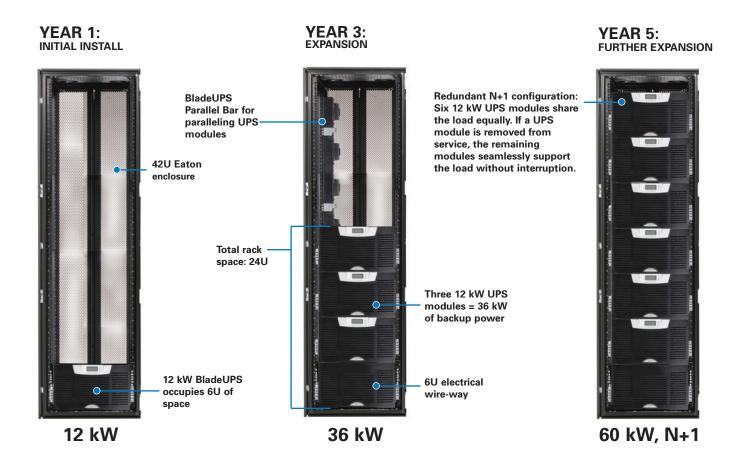
The high-efficiency BladeUPS reduces the power requirements for the data center. In the example shown, the BladeUPS reduces energy costs by an average of \$273 per month. In addition, the high efficiency of a BladeUPS reduces overall air conditioning needs by more than one third; multiply that with a reduction in cooling costs by one-third and utility bills are further decreased by an additional \$246 per month. The savings compound with the data center size and the number of UPS products. The low heat dissipation means this UPS can be located close to equipment racks without a concern for creating hot spots in the data center.



The BladeUPS remains cool even in a data center full of servers.

Meet current and changing requirements with modular architecture

The building block of the BladeUPS system is a 6U rackmount module that provides 12 kW of backup power protection. The system expands easily to provide maximum results. As your data center grows, the system's modularity plays a key role in optimizing your capital planning and deployment. Using the patented and field-proven Powerware Hot Sync paralleling technology, up to six BladeUPS modules can be paralleled for extra capacity or redundancy, providing 60 kW of redundant backup power protection in one 19-inch rack. Patented load-sharing control intelligently distributes the workload among modules without requiring direct synchronization links among them. Any module can provide backup support for any other, with no interruption or downtime. For instance, in a redundant system you could perform full maintenance on any module without any interruption of conditioned power to the protected IT equipment.



The BladeUPS is extraordinarily flexible—configured as a single module or multi-module system (up to six modules) in a standard 19-inch rack enclosure. The modular design enables you to deploy just the right amount of backup protection at the right price for your current needs and expand later whenever needed.

Easy setup with simple parallel configuration changes

The BladeUPS is easy to install, configure, and deploy—and easy to expand later, without help from Eaton. To link multiple BladeUPS modules into a parallel configuration, all you need is a BladeUPS Parallel Bar—a simple kit installed in the bottom of the rack and on the back rail. IT personnel can then simply plug additional modules into the parallel bus bar. The system is intelligent, so it automatically detects paralleled modules and fully configures itself for parallel operations.

Eaton also offers an assortment of plug-and-play power distribution accessories with various input and output connections to distribute power from the BladeUPS to rack power strips or directly to highpower servers. You can choose from distribution designs with or without monitoring capability, for redundant or non-redundant applications spanning from 0U to full rack height.



Adding modules is a simple plug-and-power procedure for IT personnel with safety-approved connectors.

Administrators can monitor and manage the BladeUPS using the unit's LCD panel or remote monitoring software. The UPS provides data for the entire multi-module system, as well as the individual module. In addition, a module working in a parallel configuration can be separated at any time and re-deployed as a standalone module to meet a data center's changing requirements.




BladeUPS

Parallel Bar

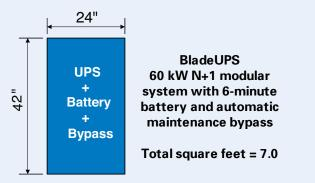
The BladeUPS Parallel Bar easily connects up to six modules in parallel.

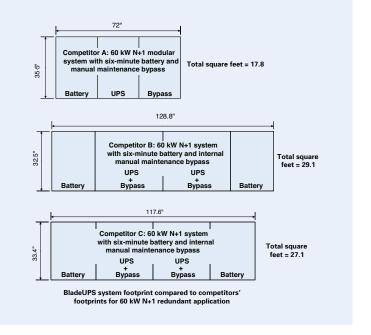
The brightly backlit 2.6" LCD shows parameters of the system or a module.



Save space with high power density UPS

The BladeUPS offers the smallest footprint of any UPS in its class, as well as double the power density of any other UPS on the market. This compact design leaves more space for IT equipment in the rack and data center.





Expedite deployment with flexible installation options

The BladeUPS can be deployed in a variety of system architectures to support the specific requirements of your computer room or data center, and to support the desired level of redundancy (Tier I through Tier IV, as defined by the Uptime Institute). Data center managers can tailor power protection to adapt to changing needs, often without the need for an electrician or service technician. **Hybrid power protection.** Stronger redundancy of power protection for equipment racks containing critical IT equipment.


- For dual-corded loads with one source on a central UPS and the other on utility power, you can back up selected loads with a local BladeUPS, deployed in a distributed or zone fashion.
- For dual- or single-corded loads on a central UPS, you can back up selected loads with a local BladeUPS (distributed or zone) in series with the central UPS. This configuration provides maximum reliability close to critical loads, with minimal heat dissipation and maximum efficiency.

System architecture with the BladeUPS

Centralized power protection for small computer rooms.

Start with one 12 kW module and expand to 60 kW with N+1 redundancy in a single 19-inch rack enclosure.

Zone power protection for mid-sized computer rooms. Deploy 60 kW (N+1) in a 19-inch rack to protect a row of IT equipment racks. Use 3U rack mount RPMs to distribute power to the IT equipment.



12 kW modules to protect one to three racks thereby achieving zero footprint power protection.

Eaton BladeUPS pre-assembled system

Take advantage of Eaton's turnkey solution with the BladeUPS pre-assembled system. Order depending on your power requirements, pre-assembled systems with one to six BladeUPS units installed, providing the right level of power protection today while looking ahead to future growth. The top-entry models are ideal for data center environments that don't have a raised floor and a flexible option is available to facilitate data center moves, additions or changes. Bottom entry models are also available.

Each pre-assembled system is factory installed, tested and placed in the new Eaton S-Series rack (42U). Eaton fully assembles the system, complete with communications cards and system wiring validation, prior to shipping, and it's delivered on a single, shockabsorbent pallet.

Please note that extended battery modules and other BladeUPS accessories for these systems must be ordered separately.

Cost savings

BladeUPS pre-assembled systems are more affordable than ordering the standard system components and onsite installation service separately; you'll save 7 percent on the overall cost of the product by purchasing the pre-assembled unit. Even more, since it's shipped on a single pallet, you can save up to 20 percent on shipping costs!

Easy installation

Each pre-assembled system comes with all the UPS modules and communication cards already installed. For BladeUPS systems with five and six modules, the internal batteries are shipped uninstalled for better weight distribution.


You simply unwrap the rack and easily roll it off of the pallet via a specially designed ramp that's packaged with the unit. Once the rack is set in place, all you have to do is bring electricity to the unit and initiate the startup.



BladeUPS pre-assembled system on shock-absorbent pallet with specially-designed ramp.

S-Series Rack

Eaton S-Series Racks are scalable and feature a fully welded steel frame. A wide range of horizontal and vertical cable management options enhance cabinet-to-cabinet and top-to-bottom cable routing. Split rear doors provide easier access and maneuverability in data center environments and a broad range of rack accessories, as well as power distribution, management and protection products, provide a proven platform you can depend on to support your critical IT operations. Interact with the S-Series Rack at **Eaton.com/S-Series**.



Fully welded frame allows unobstructed access along the sides, eliminating cumbersome pass-through holes.



Open base offers unsurpassed access of cables through the bottom of the enclosure.



Enclosed, integrated trough allows for overhead cable distribution.

Key technology features

- Factory pre-tested system accelerates installation and minimizes on-site testing requirements
- Save up to 20 percent in shipping costs
- · Top and bottom entry models available
- Modularity and scalability allow the system to be easily moved
- Installed in new Eaton S-Series rack
- · Quick and easy installation process

Shipping features

- Shock-absorbent pallet
- Specially-designed ramp included for easy on-site product placement
- Extra space on pallet for internal batteries to provide improved weight distribution for five- and six-module systems during shipping
- · Shipped as one unit, resulting in lower cost and easier installation

BladeUPS pre-assembled system - bottom entry (12 kW to 60 kW N+1)

Part Number	Model	
ZP21110XXXXX000	12 kW, 208V	
ZP21111XXXXX000	12 kW, 208V, with (1) Web/SNMP card	_
ZP21115XXXXX000	12 kW, 208V with (1) Power Xpert SNMP/ModBus card	
ZP212100XXXX000	24 kW, 208V	
ZP212110XXXX000	24 kW, 208V with (1) Web/SNMP card	
ZP212150XXXX000	24 kW, 208V with (1) Power Xpert SNMP/ModBus card	
ZP2131000XXX000	36 kW, 208V	
ZP2131100XXX000	36 kW, 208V with (1) Web/SNMP card	
ZP2131500XXX000	36 kW, 208V with (1) Power Xpert SNMP/ModBus card	
ZP21410000XX000	48 kW, 208V	
ZP21411000XX000	48 kW, 208V with (1) Web/SNMP card	
ZP21415000XX000	48 kW, 208V with (1) Power Xpert SNMP/ModBus card	
ZP215100000X000	60 kW, 208V	
ZP215110000X000	60 kW, 208V with (1) Web/SNMP card	
ZP215150000X000	60 kW, 208V with (1) Power Xpert SNMP/ModBus card	
ZP2161000000000	60 kW N+1, 208V	
ZP2161100000000	60 kW N+1, 208V with (1) Web/SNMP card	
ZP2161500000000	60 kW N+1, 208V with (1) Power Xpert SNMP/ModBus card	_
BladeUPS pre-asse	embled system - top entry (12 kW to 60 kW N+1)	
ZP22110XXXXX000	12 kW, 208V	
ZP22111XXXXX000	12 kW, 208V, with (1) Web/SNMP card	
ZP22115XXXXX000	12 kW, 208V, with (1) Power Xpert SNMP/ModBus card	
ZP222100XXXX000	24 kW, 208V	
ZP222110XXXX000	24 kW, 208V, with (1) Web/SNMP card	
ZP222150XXXX000	24 kW, 208V, with (1) Power Xpert SNMP/ModBus card	
ZP2231000XXX000	36 kW, 208V	
ZP2231100XXX000	36 kW, 208V, with (1) Web/SNMP card	
ZP2231500XXX000	36 kW, 208V, with (1) Power Xpert SNMP/ModBus card	
ZP22410000XX000	48 kW, 208V	
ZP22411000XX000	48 kW, 208V, with (1) Web/SNMP card	
ZP22415000XX000	48 kW, 208V, with (1) Power Xpert SNMP/ModBus card	_
ZP225100000X000	60 kW, 208V	
ZP225110000X000	60 kW, 208V, with (1) Web/SNMP card	_
ZP225150000X000	60 kW, 208V, with (1) Power Xpert SNMP/ModBus card	_
ZP2261000000000	60 kW N+1, 208V	_
70226110000000	60 kW N+1, 208V, with (1) Web/SNMP card	
ZP2261100000000		_

BladeUPS pre-assembled system - bottom entry (12 kW to 48 kW) rt Number Model 23110XXXXX000 12 kW, 208V 23111XXXXX000 12 kW, 208V, with (1) Web/SNMP card 23115XXXXX000 12 kW, 208V with (1) Power Xpert SNMP/ModBus card 232100XXXX000 24 kW 208V 232110XXXX000 24 kW, 208V with (1) Web/SNMP card 24 kW, 208V with (1) Power Xpert SNMP/ModBus card 232150XXXX000 36 kW, 208V 2331000XXX000 2331100XXX000 36 kW, 208V with (1) Web/SNMP card 2331500XXX000 36 kW, 208V with (1) Power Xpert SNMP/ModBus card 23410000XX000 48 kW 208V 23411000XX000 48 kW, 208V with (1) Web/SNMP card 23415000XX000 48 kW, 208V with (1) Power Xpert SNMP/ModBus card adeUPS pre-assembled system - top entry (12 kW to 48 kW) 24110XXXXX000 12 kW, 208V 24111XXXXX000 12 kW, 208V, with (1) Web/SNMP card 24115XXXXX000 12 kW, 208V, with (1) Power Xpert SNMP/ModBus card 242100XXXX000 24 kW, 208V 242110XXXX000 24 kW, 208V, with (1) Web/SNMP card 242150XXXX000 24 kW, 208V, with (1) Power Xpert SNMP/ModBus card 36 kW, 208V 2431000XXX000 36 kW, 208V, with (1) Web/SNMP card 2431100XXX000 2431500XXX000 36 kW, 208V, with (1) Power Xpert SNMP/ModBus card 24410000XX000 48 kW, 208V 24411000XX000 48 kW, 208V, with (1) Web/SNMP card 24415000XX000 48 kW, 208V, with (1) Power Xpert SNMP/ModBus card ladeUPS standalone systems (or capacity additions to parallel systems) 0811108100000 8 kW 208V w/30A 5W* in/5W out, PXGX-UPS 1212200100000 12 kW 208V w/60A 5W* in/5W out 1212208100000 12 kW 208V w/60A 5W in/5W out, PXGX-UPS 1212600100000 12 kW 208V w/60A 5W in/4W out 1212608100000 12 kW 208V w/60A 5W in/4W out, PXGX-UPS 121P060100000 12 kW 208V for parallel configuration 12 kW 208V for parallel config, PXGX-UPS 121P068100000 1224408100000 12kW 400V w/30A 5W in/5W out, PXGX-UPS 122P060100000 12kW 400V for parallel configuration 122P068100000 12kW 400V for parallel config, PXGX-UPS

* W is wire count in plug assembly. IEC309-60 used for 208V 12 kW, NEMA L21-30 used for 208V 8 kW, IEC309-30 used for 400V 12 kW Preassembled systems have hardwire input and output. Additional configurations on the plane control wour Estan plan correspond

Additional configurations available, please contact your Eaton sales representative.

	m					

Unit Dimensions (H x W x D, in)	(H x W x D, mm)
81.0 x 24.0 x 42.0	2057.4 x 609.6 x 1066.8
Shipping Dimensions (H x W x D, in)	(H x W x D, mm)
86.5 x 32.0 x 77.0	2197.1 x 812.8 x 1955.8

Power management software

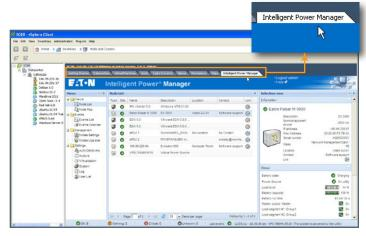
Eaton's BladeUPS configurable and pre-assembled systems seamlessly integrate into the major virtualization platforms, offering up to 10 free power nodes and allowing you to view your entire data center on a single dashboard.

Intelligent Power Software Suite

With Intelligent Power[®] Manager supervisory software, you get a global view across the network from any PC with an Internet browser. Exceptionally versatile, the software is compatible with power devices supporting a network interface, including other manufacturers' UPSs, environmental sensors, ePDUs, shutdown applications and more.

In the event of an extended power outage, Eaton's free NetWatch software works in conjunction with the ConnectUPS X-Slot[®] Web/SNMP card to allow you to gracefully and sequentially shut down connected devices, including virtual machines. NetWatch is compatible with ESXi and vSphere from VMware.





Intelligent Power Manager plugs into VMware's vCenter dashboard.

Power Xpert software

Using Power Xpert[®] software, you can also monitor the status of multiple UPSs and ancillary devices to accurately diagnose past events and predict future conditions.



Power Xpert software seamlessly handles Eaton's communications equipment in a graphical manner without additional serial interfaces, protocols or customization.

FORSEER software

FORESEER® software analyzes thousands of data points to proactively manage key equipment throughout an enterprisewide infrastructure. This system interfaces with an extensive collection of devices from most major manufacturers of power and environmental equipment, as well as subsystems for fire detection and suppression, security, fuel handling and building controls.

Software and connectivity options provide a unified window into the state of IT and facilities systems. With this level of visibility, you can transform the power system into a powerful strategic asset.



A configurable user interface displays critical data center information with FORESEER software.

Count on reliable performance and uptime

Recognizing the mission-critical nature of data center operations, the BladeUPS has been designed for premium reliability and continuous operation. The rackmount BladeUPS incorporates leading technologies that Eaton developed for its largest UPSs, such as:

Robust paralleling. With Eaton's patented Powerware Hot Sync technology, UPS modules work in peer-to-peer fashion when configured in a parallel system. Most other paralleling systems on the market use a single central main controller with a backup controller. If the main controller fails, the system must recognize this and transfer control to the backup control, or the entire system fails. With Eaton's patented approach, each UPS module operates independently, yet is completely synchronized with the others. There is no change in control, therefore no single point of failure.

Intelligent maintenance bypass switch. The internal switch inside the UPS chassis automatically activates bypass mode whenever a power module is removed. This feature ensures that power to protected loads is not accidentally interrupted by human error. (If the UPS is in a parallel environment with N+1 redundancy, removing an electronics module only causes that particular UPS module to go offline while the protected equipment is supported by other modules in the configuration).

Static bypass switch. All BladeUPS modules have their own static switch for normal operations and for internal bypass in case of a high overload condition, output load fault or internal failure.

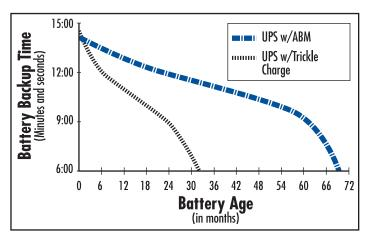
Hot-swappable electronics and battery modules. Replacing batteries or electronics modules can be done in minutes without interrupting power to IT equipment. This hot-swap capability helps reduce mean time to repair (MTTR) and dramatically improves the availability of the protected IT equipment.



IT staff can easily replace battery modules.

Eaton's advanced battery management technique.

ABM technology significantly extends battery service life with a unique three-stage charging technique. The UPS automatically tests battery health and provides advance notification when preventive maintenance is needed, allowing ample time to hot-swap batteries without ever having to shut down connected equipment.



Eaton's ABM technology significantly increases battery service life.

Flexibly distribute power to racks

With Eaton's rack power module (RPM)

Partner the BladeUPS with an RPM to create a highly flexible, adaptable power delivery architecture at the rack level. The RPM delivers up to 36 kW (hardwired models) of power in an organized manner to loads of various voltages, power cords and layouts.

The 3U RPM can be deployed in the same rack with the UPS and IT equipment; there's no need for a dedicated infrastructure rack. The resulting architecture has fewer cables to manage, fewer distribution points to monitor and greater flexibility for IT personnel to make changes without an electrician.

Consider a Tier II data center with 42 racks at 5 kW per rack: the BladeUPS with RPM can meet power requirements with half the number of racks, 60 percent less rack space, 45 percent less cabling and 41 percent less square footage than other vendors' power distribution products that require dedicated racks. These advantages make the BladeUPS with RPM ideal for distributed protection in small to mid-sized data centers, or to add zone protection in large data centers that have centralized UPSs.



Eaton RPM

Simplify UPS installation and maintenance

The BladeUPS is easy to install, configure and deploy. All BladeUPS modules (UPS and battery) come with rackmount kits for easy installation in standard equipment racks. In-house IT staff can install and service this UPS themselves. Adding parallel units for future expansion is a simple, plug-and-play procedure.

The BladeUPS battery trays are user-replaceable so that one person, working alone, can replace the battery without disrupting data center operations or power to protected equipment.

Most IT teams are confident managing the BladeUPS without outside help because of its simplicity. However, Eaton is ready to provide support with its world-class service organization of customer service technicians who deliver 24x7 support including on-site corrective and preventive maintenance, battery solutions, service training, integration services and spare parts.

The BladeUPS is also compatible with Eaton's eNotify Remote Monitoring system, which features 24x7 real-time monitoring of 100+ UPS and battery alarms, with Eaton's staff of technical experts able to respond immediately and resolve many issues remotely. eNotify delivers monthly email reports that detail UPS performance and alarm history. Visit **Eaton.com/enotify** for more information.

Flexible runtime options

Each BladeUPS can be configured with its own external battery backup. The BladeUPS design eliminates this single point of failure. Competitive, modular systems use a centralized battery bank with a shared connection point that presents a potential single point of failure.



IT staff can easily install electronics modules.



BladeUPS extended battery module

Single	Module	Internal Battery	+ 1 EBM	+ 2 EBMs	+ 3 EBMs	+ 4 EBMs
Load kW	Load %					
12	100%	4.7	9.5	17	27	34
11	92%	5.4	10.9	20	30	38
10	83%	6.2	13	22	33	42
9	75%	7.3	15	24	38	48
8*	67%	8.7	18	28	43	55
7	58%	10.7	23	32	50	64
6	50%	13.6	27	42	60	76
5	42%	18.5	33	51	73	94
4	33%	23	42	66	94	120
3	25%	30	56	89	128	165
2	17%	44	85	137	199	258

*Please use this 8 kW row for battery runtimes of 8 kW systems.

BladelIPS tynical battery runtime chart (in minutes)

BladeUPS typical battery runtime chart (Parallel UPS, in minutes)

	aprour buttor	,											
Number of UPS	Total	Internal		EBM UPS	+2 EBMs per UPS			EBMs UPS		BMs UPS			kW per UPS
Models	Load kW	Battery	Min	EBMs	Min	EBMs	Min	EBMs	Min	EBMs	Configuration	Load %	Modules
6	60	6.2	13	6	22	12	33	18	42	24	N+1	83%	10
5	48	6.7	13	5	23	10	35	15	44	20	N+1	80%	9.6
4	36	7.3	15	4	24	8	38	12	48	16	N+1	75%	9
3	24	8.7	18	3	28	6	43	9	55	12	N+1	67%	8
2	12	14	27	2	42	4	60	6	76	8	N+1	50%	6

11

Technical specifications¹

General characteristics

General characteristics	
Power rating	8 or 12 kW per UPS module (8 kW only available at 208V)
Efficiency	Up to 98%
Heat dissipation	371 watts/1266 BTU/hr at 100% rated load (12 kW) 264 watts/903 BTU/hr at 100% rated load (8 kW)
Cooling	Fan cooled, temperature microprocessor monitored; front air entry, rear exhaust
Audible noise, normal operation	<60 dBA at 1 meter
Altitude before derating	1000 meters (3300 ft ASL)
Input characteristics	
Input voltage	208 Vac and 400 Vac models
Voltage range	208V model: 180 to 265 Vac 400V model: 311 to 500 Vac
Frequency range	50 or 60 Hz, ±5 Hz
Input current distortion	<5% with IT loads (PFC power supplies)
Input power factor	>0.99 with IT loads (PFC power supplies)
Inrush current	Load dependent
Input requirements	Three-phase, four-wire + ground
Bypass source	Same as input (single feed)
Generator compatibility	Fast sync slew rate for generator synchronization, programmable return to AC source delay
Output characteristics	
Rated output voltage	208V model: 180 to 225 Vac, Ph to Ph 400V model: 180 to 240 Vac, Ph to N
Output configuration	Three-phase, four-wire + ground
Output frequency (nominal)	50 or 60 Hz auto-detection on startup
Frequency regulation	0.1 Hz free running
Load power factor range	Lagging: 0.7 Leading: 0.9
Total output voltage distortion	<3% with IT loads (PFC power supplies) <5% non-linear or non-PFC power supplies
Battery characteristics	
Battery type	VRLA - AGM
Battery runtime (internal)	50% loading 23 min (8 kW) 13 min (12 kW) 100% loading 9 min (8 kW) 4.7 min (12 kW)
Battery string voltage	240 Vdc
Battery test	Automatic battery test standard (remote scheduling capable); manual battery test from front display
Battery recharge profile	ABM three-stage charging technology
Battery cut-off voltage	Variable from 1.67 VPC at <5 min runtime to 1.75 VPC at >90 min runtime
Battery low condition	Announced with alarm
Extended battery capability	Yes, add up to four additional 3U battery enclosures 50% loading 120 min (8 kW) 76 min (12 kW) 100% loading 55 min (8 kW) 34 min (12 kW)
Physical characteristics	
Dimensions H x W x D, in (mm)	UPS: 10.3 (6U) x 17.4 x 26.0 (267 x 442 x 660) EBM: 5.2 (3U) x 17.2 x 26 132 x 437 x 660)
	tteries or electronics: 100 lb (46 kg) ies or electronics: 307 lb (140 kg)
Total UPS weight without batteries	135 lb (61 kg)
Total LIPS weight	207 lb (140 kg)

Software compatibility	UPS ships with Software Suite CD				
p <i>p</i>	containing Intelligent Power Manager supervisory				
	software and Intelligent Power Protector				
Y-Slot Bave	protection software Two available for the cards listed below				
X-Slot Bays Optional X-Slot	Application:				
communication cards	Web/SNMP: PowerXpert Gateway Series UPS card Web/SNMP: Connect UPS card (400V models ONLY)				
	Modbus RTU: Modbus card				
	Modbus TCP/IP: PowerXpert Gateway Series UPS card				
	IBM eServer™ (i5™, iSeries™, or AS/400): Relay interface card				
	N/O, N/C (dry contacts): Industrial relay card				
0	Parallel: Powerware Hot Sync CAN Bridge card				
Control panel LCD	Two lines by 20 characters Four menu-driven interface buttons				
	Four status-at-a-glance LEDs				
Multi-language	English standard; 20 languages available				
Configuration changes	User capable, firmware auto configures				
Dry contact inputs	Two, user-configurable				
Dry contact outputs	One, user-configurable				
Service					
Installation User capable, optional factory service available located in the IT racks					
Preventive maintenance	User capable, optional factory service available				
Corrective maintenance User capable, optional factory service available					
Serviceability features	Hot-swappable batteries				
	Hot-swappable electronics module Automated internal maintenance bypass				
	Auto-configure firmware				
0	Flash firmware upgradeable				
Certifications Safety	208V model: UL1778, cUL				
Salety	400V model: CE				
EMI	208V model: FCC Part 15 Class A 400V model: EN 62040-2 Class A				
Surge protection	ANSI C62.41, Cat B-3				
Hazardous materials	EU Directive 2002/95/EC				
(RoHS)	Category 3 (4 of 5)				
Warranty					
Standard	18 months from date of shipment				
Warranty repair	Factory depot repair or replace				
Service Support Agreeme					
Depot	PowerTrust Express				
On-site 8x5	PowerTrust Value				
On-site 24x7	PowerTrust eight-, six- or two-hour response				
Options and accessories					
Detachable input cord Detachable input/output cord Detachable paralleling cord	d assembly assembly				
EBMs 3U output sub-distribution m	odule				
OU to 3U rack power strips					
60 kW BladeUPS Parallel Ba	r, Top Entry, Bottom Entry & 4-high versions				
Environmental Monitoring Pr X-Slot communication cards	obe (EMP) for temperature and humidity monitoring (see Communications and user interface section)				
3U Maintenance Bypass Mo	dule				
External Battery Interconnec					
1. Due to continuing production change without notice.	ict improvement programs, specifications are subject to				
GIANGE WILLIUUL HULLCE.					
2. eNotify Remote Monitor	ring and 24x7 technical support included.				

For complete information about the BladeUPS, please visit **Eaton.com/BladeUPS**.

Eaton, BladeUPS and ABM are trademarks of Eaton.

All other trademarks are property of their respective owners.



Total UPS weight

with batteries EBM shipping weight

> Eaton.com © 2014 Eaton All Rights Reserved Printed in USA BR153003EN April 2014

Electrical Sector 1111 Superior Avenue Cleveland, OH 44114 USA

Eaton

307 lb (140 kg)

170 lb (77 kg)