

# Vertiv<sup>™</sup> Liebert<sup>®</sup>

PSI5 UPS

High Performance Line Interactive UPS for Critical Network Power Protection



# Liebert PSI5 is a compact, Automatic Voltage Regulation (AVR) line-interactive UPS system designed especially for IT applications such as network closets and small data centers.

The Liebert PSI5 UPS supports advanced pure sine wave output on battery to safeguard critical IT equipment and business electronics. It also provides reliable power protection for servers, critical nodes, network workstations, large network peripherals, network routers, bridges, and other electronic equipment. With 3 different form-factors available, the Liebert PSI5 has been designed to ensure power continuity for a wide array of applications

## **Ideally suited for**

- Servers
- **Network Closets**
- Safety and Security systems
- Network Workstations
- Large Network Peripherals
- Storage
- VolP
- Media Closet Equipment
- POS Systems

## 2U Rack/Tower (800VA - 5000VA)



1U Rack Mount (1000VA, 1500VA)



**Mini Tower** (750VA, 1100VA, 1500VA)

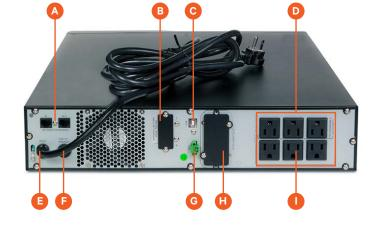


- Convertible rack/tower design with rotatable LCD display provides flexible installation options
- Extended runtime capability with external battery cabinets for hours of back-up time
- Vertiv Intellislot SNMP/Webcards available for remote power management, and environmental sensor support

- · Compact 1U Rack Mount design for applications with limited rack space
- Comes with rack mounting hardware included
- Vertiv Intellislot SNMP/Webcards available for remote power management, and environmental sensor support
- Compact Mini Tower design for tower servers and/or applications with no available rack
- Plug and play solution requiring no installation
- Vertiv Intellislot SNMP/Webcards available for remote power management, and environmental sensor support



- A RJ-45 Data Line Surge Connectors
- B Extended Runtime Battery Connection
- USB Port
- Programmable Outlet Group
- Input Power Cord
- Input Circuit Breaker
- © Emergency Power Off (EPO) Connector
- Liebert IntelliSlot® Port Optional (Communications Card)
- Output Receptacles







## Reliable UPS protection to keep your network up and running

The flexible design of the Liebert\* PSI5 allows the UPS to be tower (MT models), 1U rack mountable (1U models), or to be configured as a self-standing tower or to be rack-mounted within a 2U space (RT models). It is available from 750VA to 5000VA with both 120V or 208V models.

The Liebert PSI5 UPS features an innovative advanced line-interactive design incorporating buck/boost Automatic Voltage Regulation (AVR) technology.

This protects against utility voltage fluctuation by raising and lowering utility power to the level needed by the connected equipment. It also allows the UPS to prolong battery life by maximizing its time on utility power before going to battery.

With high efficiency and 0.9 power factor operation, the Liebert PSI5 will meet your critical application needs. You can rest assured that your business is protected with this Vertiv solution, which includes a standard, two-year advanced exchange product warranty.

## What's In The Box

- UPS Unit
- USB Type A to USB Type B cable 1.8 meter (6ft) in length
- Printed quick start guide with safety instructions
- Adjustable 4 post rack mounting kit (not included with Mini Tower)
- Support base for tower configuration (2U Rack/Tower Models Only)
- Power Insight Management software (free download from Vertiv.com)

3

#### **High Availability**

**0.9 Output Power Factor:** More usable power enables more connected loads saving space and costs

Wider Input Voltage Window: Prolongs battery life by allowing the UPS to maximize the use of utility power before transfering to battery when input exceeds specified limits (76 to 146 VAC @120V)

Full Sequenced Battery Testing: The Liebert® PSI5 UPS includes an automatic and manual self-diagnostic test feature. This provides a comprehensive analysis of the condition of the batteries within the UPS and will notify you when the internal batteries need to be replaced.

Advance Early Warning of UPS System Status: The Liebert PSI5 UPS offers multiple audible and visual alarms to immediately alert you to an input voltage fluctuation (buck/boost), output overload, low battery or replace battery condition.

#### **Flexibility**

#### Up to Seven Battery-Backed Outlets:

Allows the Liebert PSI5 to be more flexible in accommodating additional equipment to be connected to the UPS via the receptacles.

#### Configurable Input Voltage Window:

Allows the UPS to be properly matched to the incoming utility power and adjusts its input window and transfer points to supply regulated power to connected loads within the selected range.

**Programmable Outlet Group:** Power cycle connected equipment and load shed on battery to extend run time.

Hot Swappable Batteries: Increase product life and provide prolonged UPS reliability. Batteries are conveniently located behind the front bezel of the unit (RT models) or from the bottom (tower models).

#### Manageability

USB Communications: Power management functions provide monitoring of UPS status and manage the automatic orderly shutdown of the computer if a power outage ever exceeds the battery capacity of the UPS. *Trellis™* Power Insight Shutdown Software is available at Vertiv.com.

SNMP Communication Option: Add an optional Liebert® IntelliSlot® IS-UNITY communications card to enable SNMP and web-based management for the Liebert PSI5 UPS. The Liebert IntelliSlot UNITY communication cards provide network integration connectivity and allow you to monitor and control your UPS from your network management station or any PC.

- Sends both SNMP traps and emails for event notification
- Auto-senses 10M/100M Ethernet
- Compatible with shutdown software to ensure graceful computer shutdown
- IS-UNITY-DP Communications Card also support Vertiv Liebert SN Series, Environmental Sensors
- Allows remote monitoring, start-up or restart for connected equipment.
- Select models include factory integrated network management card

Remote Emergency Power Off: Allows the UPS to be remotely shut down during an emergency.

#### Optional Liebert MicroPOD Output Distribution and Maintenance Bypass Module

When your computer system can't be without power, even for scheduled UPS maintenance, the Liebert MicroPOD ensures continuous uptime. It allows you to manually transfer connected equipment to utility power permitting scheduled service or UPS replacement without the need to shut down connected equipment.

#### Features include:

- 2U height minimizes rack space requirements
- Installs with plug-and-play ease

## MicroPOD - Maintenance bypass and output distribution

The Liebert® MicroPOD (Power Output Distribution) is a maintenance bypass option for UPS products, 3 kVA and below. It allows removal of the UPS without powering down the connected equipment. The 2U POD's can be installed on the floor or mounted to a Liebert PSI5 using the included mounting brackets.

UPS VA rating	POD model number	Output receptacles	Plug to utility
500-1500VA UPS	MP2-115HW	Hard Wired	Hardwired
	MP2-115A	8 x 5-15R	5-15P
2000VA UPS	MP2-120HW	Hard Wired	Hardwired
	MP2-120C	8 x 5-15/20R	5-20P
	MP2-120E	4 x 5-15/20R; 1 x L5-20R	5-20P
3000VA UPS	MP2-130HW	Hard Wired	Hardwired
	MP2-130C	8 x 5-15/20R	L5-30P
	MP2-130E	2 x 5-15/20R; 1 x L5-30R; 4 x 5-15/20R	L5-30P
	MP2-130P	4 x 5-15R; 2 x L5-20R	L5-30P



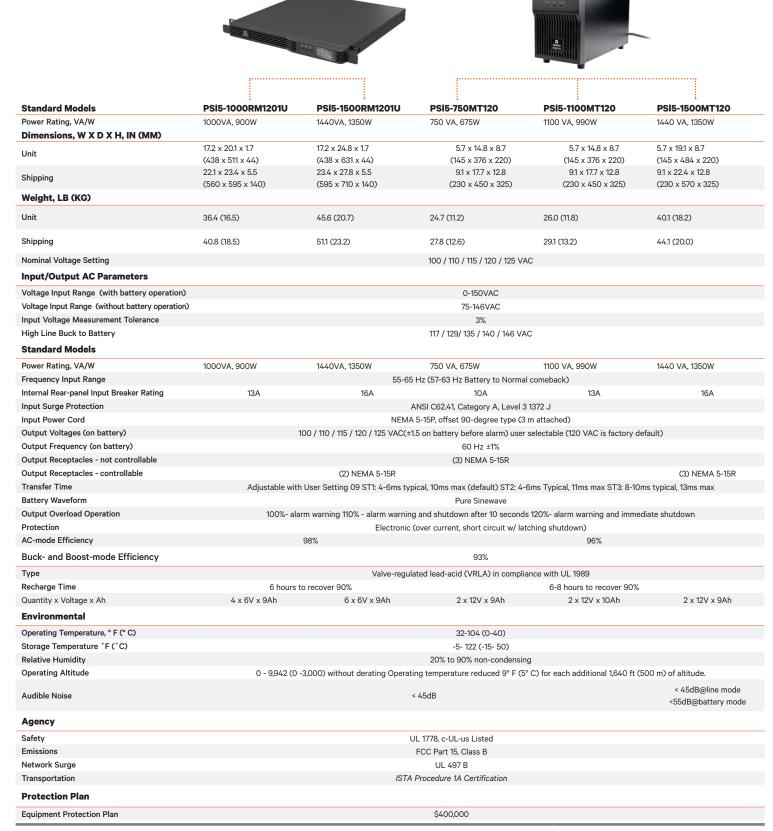
## **UPS Specifications for 2U Rack/Tower Models**



Standard Models*	PSI5-800RT120	PSI5-1100RT120	PSI5-1500RT120	PSI5-2200RT120	PSI5-3000RT120	PSI5-5000RT208
Power Rating, VA/W	800VA/720W	1100VA/990W	1500VA/1350W	1920VA/1920W	2880VA/2700W	4250VA/3825W
Dimensions, W X D X H,	IN (MM)					
Unit	17.2 x 16.1 x 3.5 (438 x 410 x 88)	17.2 x 16.1 x 3.5 (438 x 410 x 88)	17.2 x 20 x 3.5 (438 x 510 x 88)	17.2 x 24.8 x 3.5 (438 x 630 x 88)	17.2 x 24.8 x 3.5 (438 x 630 x 88)	17.2 x 24.8 x 3.5 (438 x 630 x 88)
Shipping	10.2 x 22.9 x 21.7 (258 x 582 x 550)	10.2 x 22.9 x 21.7 (258 x 582 x 550)	10.2 x 26.5 x 21.7 (258 x 672 x 550)	10.2 x 26.7 x 21.7 (258 x 782 x 550)	10.2 x 26.7 x 21.7 (258 x 782 x 550)	10.2 x 26.7 x 21.7 (258 x 782 x 550)
Weight, LB (KG)						
Unit	28.4 (12.9)	29.5 (13.4)	42.6 (19.3)	59.1 (26.8)	70.8 (32.1)	87.7 (39.8)
Shipping	32.2 (16.9)	37.9 (17.2)	51.8 (23.5)	70.1 (31.8)	81.8 (37.1)	98.8 (44.8)
Input/Output AC Param	eters					
Nominal Voltage Setting			100/110/115/120(defaul	t) / 125		200/208/220/230/240
Voltage Range Without Battery Operation	75 to 146 VAC	75 to 146 VAC	75 to 146 VAC	75 to 146 VAC	75 to 146 VAC	150 to 281 VAC
Frequency Range			55~65Hz (57~63Hz	Battery to Normal comeback)	1	
Surge Protection	1372J	1372J	1372J	1372J	1372J	2064J
Input Power Cord, 10ft (3m) Attached	NEMA 5-15	NEMA 5-15	NEMA 5-15	NEMA L5-20 std 5-20 adapter included	NEMA L5-30P	NEMA L6-30P
Output Receptacles - Not Controllable	(3) NEMA5-15R	(3) NEMA5-15R	(3) NEMA5-15R	(3) NEMA5-15/20R, (1) NEMAL5-20R	(3) NEMA5-15/20R, (1) NEMAL5-30R	(3) L6-30R
Output Receptacles – Controllable	(3) NEMA5-15R	(3) NEMA5-15R	(3) NEMA5-15R	(3) NEMA5-20R	(3) NEMA5-20R	(1) NEMAL6-30R
Transfer Time			4-	6 ms Typical		
Battery Waveform			Pı	ure Sinewave		
Power Rating, VA/W	800VA/720W	1100VA/990W	1500VA/1350W	1920VA/1920W	2880VA/2700W	4250VA/3825W
Battery Parameters						
Type			· ·	(VRLA) in compliance with U	L 1989	
Recharge Time  Internal Battery Run Tir	me		4 nour	s to recover 90%		
Full Load	5.5 min	4.5 min	6.0 min	5.0 min	5.5 min	3.0 min
Half Load	16.0 min	13.5 min	18.0 min	14.0 min	16.0 min	10.0 min
Environmental						
Operating Temperature, °F (°C)			32° to	104° (0° to 40°)		
Storage Temperature °F (°C)			(	5° to 120° -15° to 50°)		
Relative Humidity				0%, non-condensing		
Operating Altitude	0 to 9,942	(0 to 3,000) without de	erating. Operating tempera	ture reduced 9 °F (5 °C) for ea	ach additional 1,640ft (500	m) of altitude.
Audible Noise	< 45 dB	< 45 dB	< 45 dB@line mode < 55 dB@battery mode			
Agency						
Safety			UL 177	8, c-UL-us Listed		
Emissions			FCC	Part 15, Class B		
EIIIISSIOIIS	UL 497 B					
Network Surge				OL 437 B		
			ISTA Proce	edure 1A Certification		
Network Surge			ISTA Proce			

<sup>\*</sup> PSI5 2U Rack/Tower UPS + IS-UNITY-SNMP card bundles available - Add an "N" to the end of the model number. Available through select distributors.

### **Specifications for 1U Rack Mount & Mini Tower Models**





## **Accessories and Options**

#### **Replacement Internal Battery Kits**

Part Number	Applicable To	Shipping Weight lbs.
PSI5-800BATKIT	PSI5-800RT120	13.6
PSI5-1100BATKIT	PSI5-1100RT120	14.1
PSI5-1500BATKIT	PSI5-1500RT120	25.5
PSI5-2200BATKIT	PSI5-2200RT120	37.8
PSI5-3000BATKIT	PSI5-3000RT120	38.8
PSI5-5000BATKIT	PSI5-5000RT208	41.0
PSI5-750MTBATKIT	PSI5-750MT120	12.3
PSI5-1100MTBATKIT	PSI5-1100MT120	13.9
PSI5-1500MTBATKIT	PSI5-1500MT120	23.6
PSI5-10001UBATKIT	PSI5-1000RM1201U	14.3
PSI5-15001UBATKIT	PSI5-1500RM1201U	21.2

#### **External Battery Cabinets**

Part Number	Applicable To Shipping Weight lbs.
PSI5-24VBATT	PSI5-800RT120, PSI5-1100RT120 51.8
PSI5-48VBATT	PSI5-1500RT120 70.3
	PSI5-2200RT120
PSI5-72VBATT	PSI5-3000RT120 96.1
	PSI5-5000RT208

Note: Runtimes with EBC are shown on page 11

#### **Extended Battery Cabinet Interconnect Cable**

Part Number	Applicable To	Shipping Weight lbs.
PSI5-24VCBL1	PSI5-24VCBL1	1.56
PSI5-24CBL6	PSI5-24VCBL6	2.8
PSI5-48VCBL1	PSI5-48VCBL1	1.56
PSI5-48VCBL6	PSI5-48VCBL6	2.8
PSI5-72VCBL1	PSI5-72VCBL1	1.56
PSI5-72VCBL6	PSI5-72VCBL6	2.8

#### **Mounting Kit Options**

These mounting kits are only applicable to 2U Rack/Tower Products

Application	Model Supported	Style	Part Number	Description
		Bracket	2POSTRMKIT	Flexible installation capability on typical 2 post network equipment racks. Securely mount the UPS into a typical 3-6" rail width solution
0 De et Teles en mede	DOIE OLL LIDO formillo un to Elava	Shelf	RS500	Flush-mount shelf for 19" rack wide
2 Post-Telecom rack	PSI5 2U UPS family up to 5kVA	Shelf	RS600	Center-mount shelf for 19" rack wide
		Shelf	RS700	Flush-mount shelf for 23" rack wide
		Shelf	RS800	Center-mount shelf for 23" rack wide



2POSTRMKIT and PSI5 2U UPS

Note: RS600 and RS800 kits include adapter brackets for installation of up to (2) Liebert PSI5 2U model

#### Step Down Transformer Options (Only for use with PSI5-5000RT208)

The TDU is a 2U rack/tower step-down Transformer with integral power distribution and air cooling. It can be used to provide low voltage power distribution from 208 or 240VAC input.

Part Number	Power Rating at 208VAC	Input	Output
TDU-4000RTL630	4000VA / 4000W	L6-30P	2 x L5-20R 8 x NEMA 5-15/20R
TDU-6000RTL630	5050VA / 5050W	L6-30P	2 x L5-30R 8 x NEMA 5-15/20R



TDU-6000RTL630 and PSI5-5000RT208

#### **Network Communication Cards and environmental sensors**

Optional Intellislot cards are compatible with all Liebert PSI5 UPS systems

	,	
Network Communications	IS-UNITY-SNMP	10/100 Mbit Ethernet SNMP, Device Web Page, with MIB and configuration cable
	IS-UNITY-DP	Same as IS-UNITY-SNMP plus SN series environmental sensor support
	IS-RELAY	Intellislot Interface Kit for Relay Contacts
Environmental Sensors	SN-Z01	Integrated cable with single temperature sensor
	SN-Z02	Integrated cable with three temperature sensors
	SN-Z03	Integrated cable with three temperature and one humidity sensors
	SN-T	Modular with single temperature sensor
	SN-TH	Modular with single temperature and single humidity sensor
	SN-2D	Modular with two door contact inputs
	SN-3C	Modular with three dry contact inputs
	SN-L20	Modular leak zone sensor with 20 foot cable (Liebert RDU-S only)
UPS manageability options	Trellis™ Power Insight Software Management	Trellis™ Power Insight is a complimentary web-based software designed to monitor up to 100 Vertiv™ UPSs and rPDUs

-

#### **Liebert® PSI5 UPS - Power Assurance Services**

#### **Power Assurance Package**

Bundled Start-up Service AND 5-Year On-site Emergency Response	Standard	With LIFE Services	With Removal	With LIFE and Removal
Equipment Model / Type	Part Number	Part Number	Part Number	Part Number
Liebert PSI5 UP TO 3KVA	PAPPSI-1K3K	PAPPSI-1K3KLF	PAPPSI-1K3KRMV	PAPPSI-1K3KRLF
PSI5 5KVA	PAPPSI-5K	PAPPSI-5KLF	PAPPSI-5KRMV	PAPPSI-5KRLF
Liebert PSI5 EXTERNAL BATTERY CABINETS	PAPPSI-BATT		PAPPSI-BATTRMV	

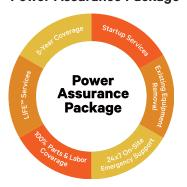
#### **Power Start-up Services**

Startup service Only	Standard	With Removal
Equipment Model / Type	Part Number	Part Number
Liebert PSI5 UP TO 3KVA	SUPSI-1K3K	SUPSI-1K3KRMV
PSI5 5KVA	SUPSI-5K	SUPSI-5KRMV
Liebert PSI5 EXTERNAL BATTERY CABINETS	SUPSI-EXTBTCB	SUPSIEXTBTCBRMV

#### Power Emergency Services

5-Year On-site Emergency Coverage - Only	Standard	With LIFE Services
Equipment Model / Type	Part Number	Part Number
Liebert PSI5 750 and 800VA	PEPPSI-8005Y	PEPPSI-8005Y
Liebert PSI5 1000 and 1100VA	PEPPSI-11005Y	PEPPSI-11005Y
Liebert PSI5 1500VA	PEPPSI-15005Y	PEPPSI-15005Y
Liebert PSI5 2200VA	PEPPSI-22005Y	PEPPSI-22005Y
Liebert PSI5 3000VA	PEPPSI-30005Y	PEPPSI-30005Y
Liebert PSI5 5000VA	PEPPSI-5K5Y	PEPPSI-5K5Y
Liebert PSI5 24VBATT EXT BATT CABINET	PEPPSI-24VBATT	PEPPSI-24VBATT
Liebert PSI5 48VBATT EXT BATT CABINET	PEPPSI-48VBATT	PEPPSI-48VBATT
Liebert PSI5 72VBATT EXT BATT CABINET	PEPPSI-72VBATT	PEPPSI-72VBATT

#### **Power Assurance Package - Summary**



- Includes all below "Power Start-up Services" and "Power Emergency Services" support
- One Preventative
   Maintenance visit after 3rd year (5kVA UPS only)

### **Power Startup Services - Summary**

- Installation includes mounting and start-up of new UPS or EBC (excludes hard-wired applications)
- Services performed by Vertiv factory trained technician
- Services performed 7 X 24, excluding national holidays within the 48 contiguous states and Hawaii
- Removal and disposal of existing UPS or EBC equipment, if selected

#### **Power Emergency Services - Summary**

- On Site Service Support
- Full-service five (5) year contract term commencing upon the start-up date
- 100% parts coverage, including internal batteries, POD and web card
- 100% labor and travel coverage 7 days/week, 24 hours/day
- 24-Hour Customer Resolution Center via 1-800-LIEBERT
- Access to Customer Services Network portal

#### LIFE™ Services includes above plus:

• Continuous Monitoring, Expert Analysis, and Proactive Response

Note: LIFE Services requires an UNITY card.

Please refer to the Scopes of Work for full and additional details.



PSI5 Extended Warranty (800-5000 Va; 120 Vac & 208 Vac)				
	Warranty Extension List Pice			
	Additional 1 Year	Additional 3 Years		
UPS Model Number	Warranty Part Number	Warranty Part Number		
2U Rack/Tower UPS Models				
PSI5-800RT120	1WEPSI5-800	3WEPSI5-800		
PSI5-1100RT120	1WEPSI5-1100	3WEPSI5-1100		
PSI5-1500RT120	1WEPSI5-1500	3WEPSI5-1500		
PSI5-2200RT120	1WEPSI5-2200	3WEPSI5-2200		
PSI5-3000RT120	1WEPSI5-3000	3WEPSI5-3000		
PSI5-5000RT208	1WEPSI5-5000	3WEPSI5-5000		
Mini Tower UPS Models				
PSI5-750MT120	1WEPSI5-750	3WEPSI5-750		
PSI5-1100MT120	1WEPSI5-1100	3WEPSI5-1100		
PSI5-1500MT120	1WEPSI5-1500	3WEPSI5-1500		
1U Rack Mount UPS Models				
PSI5-1000RM1201U	1WEPSI5-1000	3WEPSI5-1000		
PSI5-1500RM1201U	1WEPSI5-1500	3WEPSI5-1500		
External Battery Cabinets				
PSI5-24VBATT	1WEPSI5-24VBATT	3WEPSI5-24VBATT		
PSI5-48VBATT	1WEPSI5-48VBATT	3WEPSI5-48VBATT		
PSI5-72VBATT	1WEPSI5-72VBATT	3WEPSI5-72VBATT		
Note: Extended warranties can only be ordered when ordering the UPS	S and prior to shipment.			

## **2U Rack/Tower UPS Runtime Tables**

PSI5-800	PSI5-800RT120										
			Number Of External Battery Cabinets (EBCs)								
	Load		Internal Battery Only	1	2	3	4	5	6		
%	VA	w	Minutes								
100	800	720	5.5	22	45	70	97	125	154		
75	600	540	8.5	30	60	93	129	165	202		
50	400	360	16.0	53	107	166	226	287	350		
25	200	180	33.0	109	215	326	438	551	665		
10	80	72	85.5	285	539	796	1053	1311	1569		

PSI5-1100RT120									
			Number of EBCs						
	Load		Internal Battery Only	1					
%	VA	w	Minutes						
100	1100	990	4.5	17					
75	825	743	8.0	24					
50	550	495	13.5	44					
25	275	248	30.0	91					
10	110	99	87.0	244					

Load				Number of EBCs					
			2	3	4	5	6		
%	VA	w							
100	880	792	45	68	92	118	144		
75	660	594	65	98	133	168	205		
50	440	396	107	160	215	272	328		
25	220	198	219	321	426	531	636		
10	88	79	534	768	1003	1238	1473		

PSI5-1500RT120										
Load		Number Of External Battery Cabinets (EBCs)								
Loau			Internal Battery Only	1	2	3	4	5	6	
%	VA	w		Minutes						
100	1500	1350	6.0	24	50	78	107	138	169	
75	1125	1013	9.5	33	66	102	141	181	222	
50	750	675	18.0	59	119	183	249	316	383	
25	375	337.5	37.0	122	240	363	486	611	736	
10	150	135	110.5	330	619	911	1203	1496	1790	

PSI5-22	:00RT120	)			
			Number of EBCs		
	Load	Internal Battery Only	1		
%	VA	w	Minutes		
100	1920	1920	5.0	27	
75	1440	1440	7.5	40	
50	960	960	14.0	66	
25	480	480	31.5	137	
10	192	192	88.0	358	

				Number of EBCs					
	Load		2	3	4	5	6		
%	VA	w							
100	1536	1536	72	111	152	194	237		
75	1152	1152	104	159	216	274	333		
50	768	768	170	257	346	435	525		
25	384	384	336	497	661	824	989		
10	153.6	154	835	1213	1592	1971	2350		

PSI5-3000RT120									
			Number of EBCs						
	Load	Internal Battery Only	1						
%	VA	w	Minutes						
100	3000	2700	5.5	20					
75	2250	2025	8.5	27					
50	1500	1350	16.0	50					
25	750	675	34.0	102					
10	300	270	103.0	282					

				Number of EBCs					
	Load		2	3	4	5	6		
%	VA	w							
100	2400	2160	52	78	106	134	164		
75	1800	1620	74	112	151	191	232		
50	1200	1080	122	182	244	306	370		
25	600	540	244	358	473	589	705		
10	240	216	619	887	1156	1425	1695		

PSI5-5000RT208 @ 208V NOMINAL								
		Number of EBCs						
	Load	Internal Battery Only	1					
%	VA	w	Minutes					
100	4250	3825	3	15				
75	3188	2869	4	20				
50	2125	1913	10	36				
25	1063	956	26	82				
10	425	383	69	215				

				Number of EBCs					
Load			2	3	4	5	6		
%	VA	w							
100	4000	3600	30	44	60	76	92		
75	3000	2700	43	63	85	108	131		
50	2000	1800	70	104	139	175	212		
25	1000	900	156	228	301	375	449		
10	400	360	358	511	665	819	974		



PSI5-50	00RT20	8			
		Number of EBCs			
	Load	Internal Battery Only	1		
%	VA	w	Minutes		
100	5000	4500	3	15	
75	3750	3375	4	20	
50	2500	2250	10	36	
25	1250	1125	26	82	
10	500	450	69	215	

				Number of EBCs					
	Load		2	3	4	5	6		
%	VA	w							
100	4000	3600	30	44	60	76	92		
75	3000	2700	43	63	85	108	131		
50	2000	1800	70	104	139	175	212		
25	1000	900	156	228	301	375	449		
10	400	360	358	511	665	819	974		

## **1U Rack Mount UPS Runtime Tables**

PSI5-1000RM1201U			
Load			
%	VA	w	Minutes
100	1000	900	5
75	750	675	8
50	500	450	13
25	250	225	34
10	100	90	91

PSI5-1500RM1201U			
Load			
%	VA	w	Minutes
100	1500	1350	5
75	1125	1013	8
50	750	675	14
25	375	338	34
10	150	135	91

## **Mini Tower UPS Runtime Tables**

PSI5-750MT120			
	Load		
%	VA	w	Minutes
100	750	675	6
75	563	506	10
50	375	338	18
25	188	169	41
10	75	68	93

PSI5-1100MT120			
	Load		
%	VA	w	Minutes
100	1100	990	5
75	825	743	8
50	550	495	14
25	275	248	37
10	110	99	107

PSI5-1500MT120			
Load			
%	VA	w	Minutes
100	1500	1350	6
75	1125	1013	10
50	750	675	18
25	375	338	42
10	150	135	111

11



© 2021 Vertiv Group Corp. All rights reserved. Vertiv<sup>™</sup> and the Vertiv logo are trademarks or registered trademarks of Vertiv Group Corp. All other names and logos referred to are trade names, trademarks or registered trademarks of their respective owners. While every precaution has been taken to ensure accuracy and completeness here, Vertiv Group Corp. assumes no responsibility, and disclaims all liability, for damages resulting from use of this information or for any errors or omissions. Specifications, rebates and other promotional offers are subject to change at Vertiv's sole discretion upon notice.